

Viewing Your Usage & Scheduling Jobs Using the Management Portal

The management portal makes it easy to **schedule** new jobs and **view** your company's usage of Sales Builder Pro by user.





To access **Usage** by Sales Representative, select the blue **View** button on the right side of the Usage and Scheduling Section.

This view will show you, at a glance, how many sales calls have been scheduled using Sales Builder Pro in the past 12 months by Sales Rep.



Usage and Scheduling
Click View to see Scheduled Sales Calls from the prior 12-months
Click Schedule to manage Scheduled Sales Calls.



To schedule a job in Sales Builder Pro online, select the blue Schedule button in the Usage and Scheduling section.

IMS Doc 09062017A © 2017 Intelligent Mobile Support



Sales Builder Pro Portal: Scheduling

✓ Save X Cance

Same as Job Address

Contact / Caller

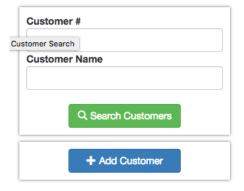
Gina Sanka

Contact Phone 4127192134

Billing Address

The simple online job scheduling interface is very similar to the interface in the app.

To view today's schedule, select View Schedule in the top navigation bar.



Today's Jobs
Future Jobs
Past Jobs
Show Past Month

To schedule new jobs, select Schedule Jobs in the top navigation bar.

To search for an existing customer, enter their name or customer number, and to add a new customer, select **Add Customer**.

Customer No.
12345

Customer No.
GS Test

Phone:
412719213

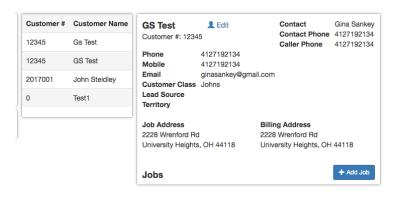
er Class: Johns \$

Job Address

Address Line 1:

Enter the customer information, job address, and billing address for your customer.

When finished, click Save.



To add a job to a customer, select the customer's name from the

list and select the blue Add Job button.

ОН

Complete the job information, and click **Save** when finished.

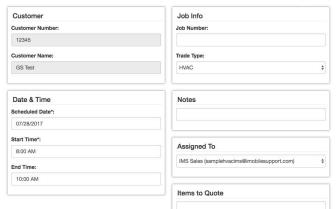
Customer Number:

[12345]

Customer Name:

[GS Test]

Date & Time



Sales Builder Pro Portal: Scheduling

Usage and Scheduling FAQ

Where can I see more detailed analytics about each proposal?

If you have purchased the optional Sales Management tools, you can access them in the Sales Management Tools of the Management portal. If you'd like to upgrade, contact sales@imobilesupport.com for more information!

Do I need to schedule a job from the portal for my sales representatives to use the app?

No, the sales representatives can always add a customer and a job on their tablets while they're out in the field. If they're adding a new customer, they can even do a Quick Proposal that allows them to jump right to building a quote.

I still have questions about Usage and Scheduling!

No problem! Please feel free to contact your Customer Success Specialist by email, and we'd be glad to walk you through the process.

IMS Doc 09062017A © 2017 Intelligent Mobile Support